#### **Public Document Pack**

Democratic Services Section
Chief Executive's Department
Belfast City Council
City Hall
Belfast
BT1 5GS



24th September, 2018

#### SPECIAL MEETING OF CITY GROWTH AND REGENERATION COMMITTEE

Dear Alderman/Councillor,

The above-named Committee will meet in the Lavery Room - City Hall on Wednesday, 26th September, 2018 at 5.15 pm, for the transaction of the business noted below.

You are requested to attend.

Yours faithfully,

SUZANNE WYLIE

Chief Executive

#### AGENDA:

- 1. Routine Matters
  - (a) Apologies
  - (b) Declarations of Interest

#### 2. **Presentation**

(a) Ulster University Economic Policy Centre (UUEPC) (Pages 1 - 18)



# Belfast in a wider setting: Current economic conditions and future prospects

Dr Eoin Magennis,
Senior Economist, Ulster University Economic Policy Centre

26 September 2018

# Part 1. Current state of the economy



# Stronger economic growth but... global/local risks looming larger

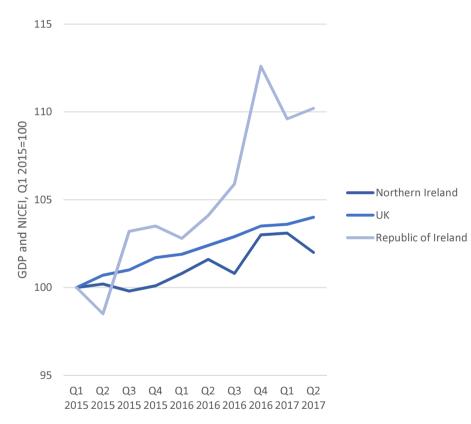
- ➤ Global GDP growth forecast for around 4% in 2018 and 2019 driven by rebounding investment and trade
- Supported by monetary and (easing) fiscal policy
- ➤ Job growth strong too (in many countries the rates of unemployment are now as low as the early 1980s)
- > Risks seem to be getting bigger for the next few years
  - Rising interests rates and household/business/govt debt
  - Trade tensions from Trump policies to 'no-deal' Brexit
  - Rising oil prices (30% rise in 12 months)
  - How strong are the banks 10 years on?



Source: OECD Economic Outlook (Sep 2018)

# NI growing but... Slowing and lagging behind UK and Rol

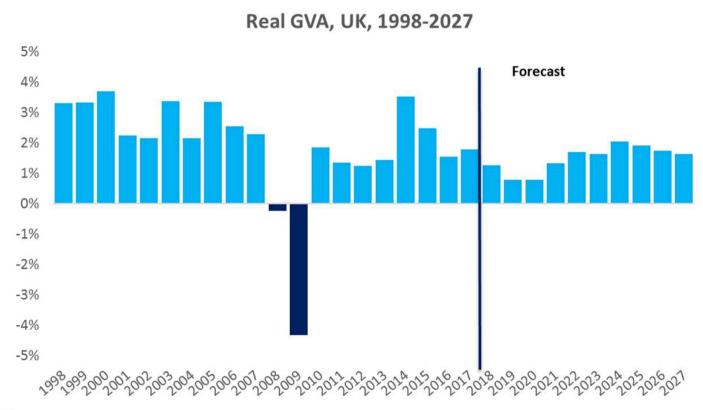
GDP growth, %						
	2012	2013	2014	2015	2016	2017
NI GVA	1.0	0.1	2.1	3.0	1.1	0.5
UK	1.2	2.2	2.9	2.3	1.9	1.7
R.o.I	-0.3	2.9	8.4	7.8	5.2	7.8





Source: NISRA, ONS, CSO and UUEPC analysis

# UK still growing but decelerating Downward trend since mid decade and forecast to continue into 2020s

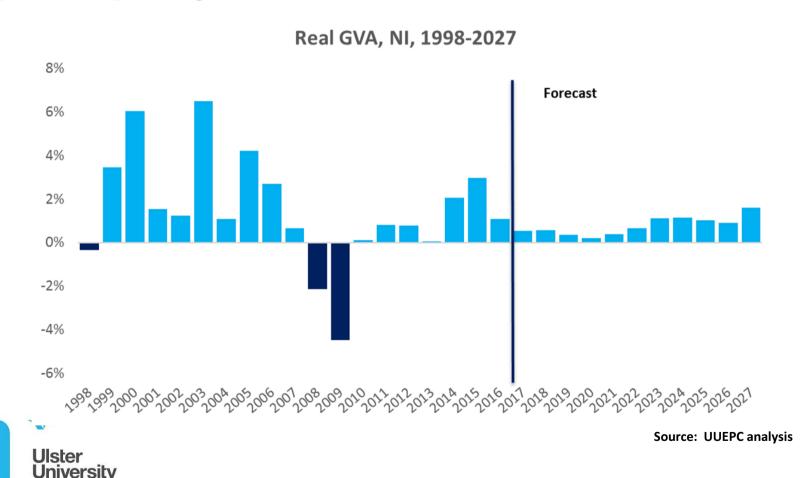




Source: ONS and UUEPC analysis

Policy Centre

## NI also growing but decelerating Downward trend since 2015 expected not to pick up any time soon



# What happens next? What the next UUEPC forecasts are likely to show

- The future remains (inherently) uncertain especially so now (e.g. terms of Brexit)
- Therefore useful to think in terms of "scenarios"
- Under the "central" scenario NI is likely to avoid a "technical recession" (2Qs of declining output) for 2018-2022
- Likely to see declining employment in 2020-21 and only c.20,000 jobs added over the decade
- Very subdued output growth (less than or equal to 1% p.a.) continuing to lag behind UK average.



## Some 'conventional wisdoms' for NI But none are entirely true (and some are not true at all)

- > Unemployment remains a big problem
  - Is inactivity (28% rate) the key issue?
- ➤ NI more unequal income distribution than GB
  - Less so than UK, more so than Scandanavia...
- ➤ Brexit is our main economic challenge
  - Or is productivity and lost output the key long-term issue?
- Manufacturing a predominant economic sector
  - Not in terms of scale (less than EU) but critical to exports and R&D

## Part 2. Whither Belfast?



#### **Population and Labour Market for Belfast Residents**

### Total Population: 340,220 (18% of NI)







0-15 (70,000)

16+ (270,220)



154,000 18% of NI



7,6765 25% of NI



Inactivity Rate 26.2% NI Average: 26%



Policy Centre

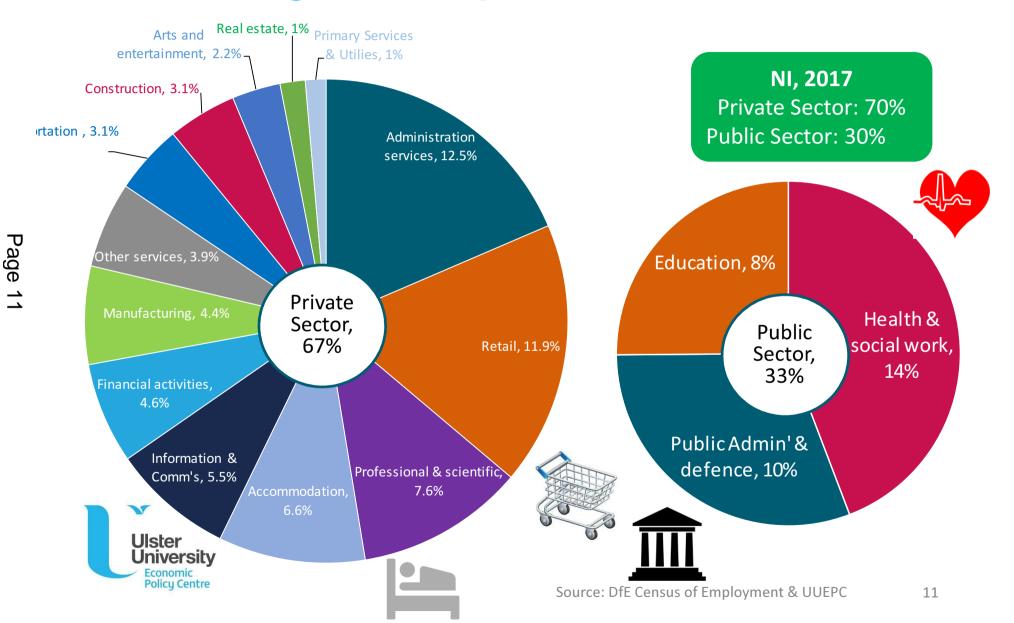
All Persons F/T Median Wage (2017)
Belfast: £26,500

NI: £26,000

Commuting Patterns
80% of Belfast residents work in the city
47% of those working in Belfast commute in

Source: NISRA, DfE & UUEPC

## Strong public sector workplace numbers but rebalancing towards private services sectors



## **Growing concentrations in ICT, Prof Services** Strong presence of FDI in the city

Concentration of Employment in Belfast relative to NI, by Sector (2017)

Manufacturing Retail Agriculture Construction Health & social work **Transportation** Education Mining and quarrying Water supply & waste Arts and entertainment Utilities Higher concentration of Lower concentration of Accommodation employment in Belfast employment in Belfast Real estate relative to NI, by sector relative to NI, by sector Other services Financial activities Information & Comm's Professional & scientific 25,000 employees Public Admin' & defence Administration services 32,000 employees 2% -8% -2%

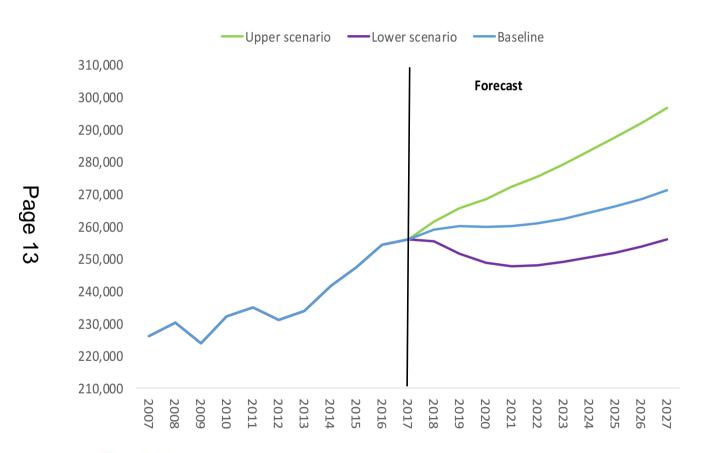


Belfast is now the hub for ICT (64% of NI total), Financial Services (61%) and Professional Services (51%) – all growing and higher skills requirements

6%

8%

## **Economic Outlook for Belfast to 2027**Three scenarios reflect strong uncertainty





Upper scenario - this assumes an increase in the NI employment rate from 69% to 73%. This scenario is based upon successes in economic policy (at local or regional level) and should be viewed as 'ambitious but achievable'.

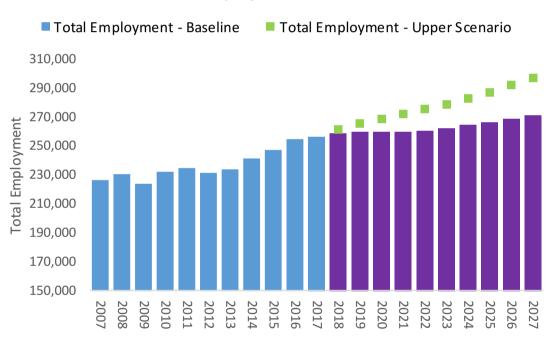
Baseline scenario - the most likely economic scenario for the Belfast LGD. Based on a trade-friendly 'Brexit' outcome and little other policy change in the short term.

Lower scenario - assumes, in consequence of a 'disorderly Brexit', that trade is severely impacted and consumer confidence falls. Forecasts closer to the lower estimates of long term GDP by independent forecasters of 'Brexit' for the UK.

## **Labour Market Forecasts for Belfast to 2027**

Employment growth continues after a downturn but at a slower pace

#### Total Employment, 2007-2027



Under the baseline scenario c.12,000 additional jobs are forecast by 2027, increasing employment to more than 260,000

Self employment is expected to increase from 27,200 in 2017 to less than 30,000 in 2027.

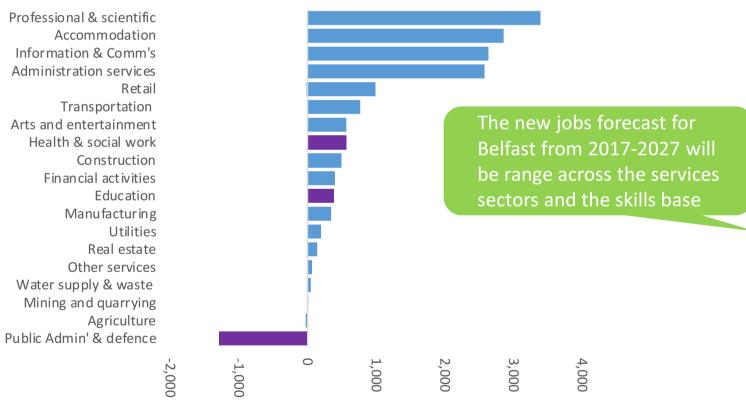


Source: DfE & UUEPC

### **Changes in Employment by Sector to 2027**

Growth continuing in the high value services sectors and accelerating in tourism

#### Change in Employment, 2017-2027 (Baseline Scenario)





# Some thoughts on skills What does the evidence in Belfast tell us?

- > A tale of two cities:
  - Belfast the regional driver of growth with high productivity and high skilled jobs
  - Belfast the poor performer on education measures, concentrations of this and poor skills stock
- Replacement demand and job-to-job movements are critical in creating opportunities...
- ...but net requirement profile is higher than the city's stock of skills creating an opportunity for Belfast
- > Need to stem the flow into the labour market of 'no or low quals'
  - Tackling concentrations of low achievement
  - Addressing wider socio-economic factors
  - Early interventions pay dividends every time
- Are educational opportunities the key to inclusive growth?



### Some thoughts for Belfast Some are relevant now and some may even come true in time

- Belfast has become a globalised city (again), open to those forces and risks
  - True with the importance of FDI but also for local firms (imports and talent)
- ➤ Unemployment remains a big problem
  - In parts (along with inactivity) and questions to be asked whether what we are doing is working (what role for inclusive growth?)
- > Despite Brexit, skills remain a major challenge
  - Supply issues will affect the city regardless of growth trends
- ➤ Belfast's regional role to accelerate?
  - Growing TTWA and City Region/Deal but what does this mean for residents?
  - Retaining focus on the Belfast Agenda ambitions

#### **Contact details**

**Eoin Magennis** 

**Senior Economist: Ulster University Economic Policy Centre** 

Email: <u>E.magennis@ulster.ac.uk</u>

Telephone: 02890 366 219

**Andrew Park** 

**Economist: Ulster University Economic Policy Centre** 

Email: a.park@ulster.ac.uk

Telephone: 02890 368 917



